

# M4T28-BR12SH M4T32-BR12SH

# Real-time clock and TIMEKEEPER<sup>®</sup> SNAPHAT<sup>®</sup>

battery with crystal Datasheet - production data

SNAPHAT<sup>®</sup> battery with crystal

### Features

- Provides battery backup power for serial realtime clock, non-volatile TIMEKEEPER<sup>®</sup> and supervisor devices in the 28- or 44-pin SNAPHAT<sup>®</sup> SOIC package
- Removable battery avoids heat associated with surface-mount process
- Snaps directly onto surface-mounted SNAPHAT SOIC
- Choice of battery capacities
  - M4T28-BR12SH = 48 mAh
  - M4T32-BR12SH = 120 mAh
- Keyed insertion to ensure proper assembly
- Removable for replacement and proper disposal
- Pb-free package
- Available in Ecopack<sup>®</sup> packages, tubes

### Description

The M4Txx-BR12SH SNAPHAT<sup>®</sup> top is a detachable lithium power source for ST's serial real-time clock and non-volatile TIMEKEEPER<sup>®</sup> surface-mount SOIC package (28- and 44-pin).

The SNAPHAT top contains both the battery and crystal and is designed to be "snapped on" after the SOIC is surface mounted on the PC board. Thus the two-piece solution prevents the battery and crystal from being exposed to the high temperatures of the surface-mount process.

This is information on a product in full production.

# Contents

1	Device overview
2	Maximum ratings
3	DC and AC parameters
4	Mechanical information
	4.1 Battery characteristics
	4.2 UL recognition
	4.3 Battery life
	4.4 General notes
5	Package mechanical data 11
6	Part numbering
7	Environmental information 14
8	Revision history



# List of tables

Table 1.	Signal names
Table 2.	Absolute maximum ratings
Table 3.	Operating and AC measurement conditions7
Table 4.	SH – 4-pin SNAPHAT <sup>®</sup> housing for 48 mAh battery & crystal, package mechanical data. 11
Table 5.	SH – 4-pin SNAPHAT <sup>®</sup> housing for 120 mAh battery & crystal,
	package mechanical data
Table 6.	Ordering information scheme
Table 7.	Document revision history

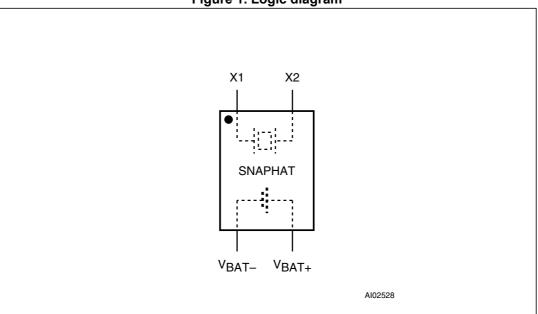


# List of figures

Figure 1.	Logic diagram	;
Figure 2.	SNAPHAT <sup>®</sup> insertion/extraction forces	3
Figure 3.	Battery discharge rates	)
	DIP extractor tool	
Figure 5.	SH – 4-pin SNAPHAT <sup>®</sup> housing for 48 mAh battery & crystal, package outline	
Figure 6.	SH – 4-pin SNAPHAT <sup>®</sup> housing for 120 mAh battery & crystal, package outline 12	)
	Recycling symbols	



### 1 Device overview



#### Figure 1. Logic diagram

#### Table 1. Signal names

X1	Crystal input
X2	Crystal output
V <sub>BAT-</sub>	Negative voltage
V <sub>BAT+</sub>	Positive voltage



## 2 Maximum ratings

Stressing the device above the rating listed in the absolute maximum ratings table may cause permanent damage to the device. These are stress ratings only and operation of the device at these or any other conditions above those indicated in the operating sections of this specification is not implied. Exposure to absolute maximum rating conditions for extended periods may affect device reliability.

Table 2.	Absolute	maximum	ratings
----------	----------	---------	---------

Symbol	Parameter	Value	Unit	
T <sub>A</sub>	Ambient operating temperature	Grade 1	0 to 70	°C
	Ambient operating temperature	-40 to 85	°C	
T <sub>STG</sub>	Storage temperature (V <sub>CC</sub> off, os	-40 to 85	°C	

1. Only the M4T32-BR12SH is available in industrial temperature (grade 6).

Caution: Do NOT wave solder SOIC to avoid damaging SNAPHAT sockets.



## **3 DC and AC parameters**

This section summarizes the operating and measurement conditions, as well as the DC and AC characteristics of the device. The parameters in the following DC and AC characteristic tables are derived from tests performed under the measurement conditions listed in the relevant tables. Designers should check that the operating conditions in their projects match the measurement conditions when using the quoted parameters.

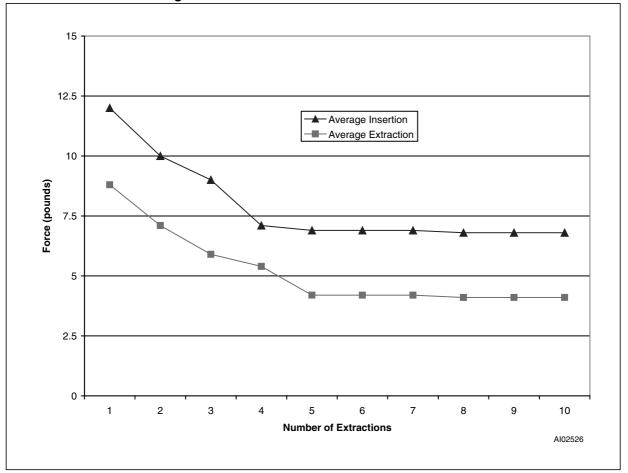
Parameter	M4T28-BR12SH	M4T32-BR12SH	Unit
Nominal battery voltage (V <sub>CC</sub> )	2.8	2.8	V
Nominal battery capacity	48	120	mAh
Battery chemistry	Li(CF)	Li(CF)	
Crystal load capacitance (C <sub>L</sub> )	12.5	12.5	pF
Nominal crystal frequency	32.768	32.768	kHz
Crystal accuracy (at 25°C)	± 35	± 35	ppm



### 4 Mechanical information

Electrical connection to the SOIC is made through four pins that connect to the four press fitted sockets at each end of the SOIC. Critical contact points between the pins and sockets are gold-plated to resist oxidation. Internally, each socket contains six independent contact fingers to form redundant connections between the two components. These sockets were designed with high point contact force to provide the lowest possible contact resistance. The SNAPHAT<sup>®</sup> top also incorporates four molded-in retaining clips which hold onto the ends of the SOIC ensuring mechanical and electrical connection even under severe mechanical shock and vibration. The combined SOIC and SNAPHAT assembly can sustain shock levels in excess of 100 g without separating. This package also passes variable frequency testing in accordance with MIL-STD-883, method 2007.2, condition A.

*Figure 2* illustrates the affect of repeated insertion and extraction of the SNAPHAT top to the SOIC. The force required to extract the SNAPHAT, and then to re-insert it, reduces each time. After four or five extractions, the reduction starts to become unnoticeable and the force required remains at a fairly constant figure. Typically, though, the SNAPHAT will only need to be extracted and re-inserted once in its lifetime.



#### Figure 2. SNAPHAT<sup>®</sup> insertion/extraction forces

DocID013125 Rev 4



### 4.1 Battery characteristics

*Figure 3 on page 10* illustrates the lithium coin cell discharge rate for a given load. This demonstrates the characteristically flat voltage level supplied by the battery until very near the end of its life. These discharge levels have been greatly accelerated in comparison to the normal, actual usage.

Note: These batteries contain no mercury (Hg), cadmium (Cd), or lead (Pb).

### 4.2 UL recognition

The M4Txx-BR12SH has been recognized by Underwriters Laboratories under their Component Recognition Program and carries U.L. File Number E89556.

### 4.3 Battery life

For information on data retention life and battery storage life, please refer to the application note AN1012.

### 4.4 General notes

ST has conducted experiments using a manual press which determined that if approximately 60 pounds of force is applied to the top of the SNAPHAT<sup>®</sup>, battery damage and/or die cracks could be induced. As *Figure 2 on page 8* specifies, only an average of less than 13 force-pounds is required for proper insertion. We recommend that no more than 40 pounds of force be applied during SNAPHAT insertion.

If a manual press in employed, it is very important that it be calibrated such that it cannot exceed this limit.

To remove the SNAPHAT top for replacement, a DIP/IC extractor tool should be used (see *Figure 4*). The SNAPHAP top should be grabbed by the narrow end to avoid bending the pins.

- **Caution:** To avoid draining battery do NOT place SNAPHAT pins into conductive foam.
- Caution: To avoid damaging SNAPHAT sockets do NOT wave solder SOIC.



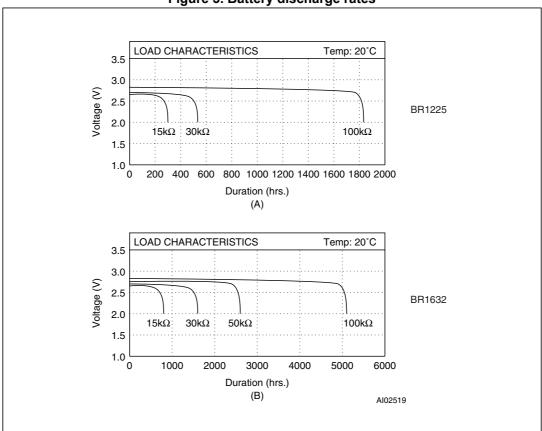
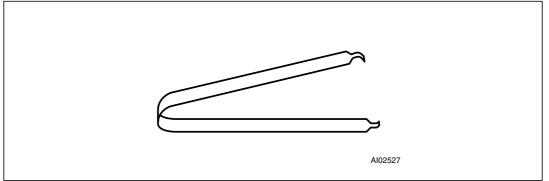


Figure 3. Battery discharge rates



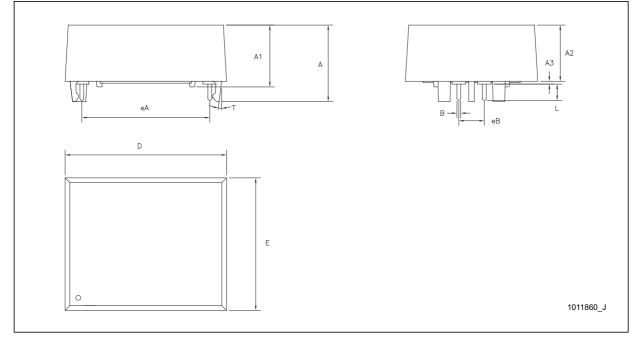




## 5 Package mechanical data

In order to meet environmental requirements, ST offers these devices in different grades of ECOPACK<sup>®</sup> packages, depending on their level of environmental compliance. ECOPACK<sup>®</sup> specifications, grade definitions and product status are available at: *www.st.com*. ECOPACK<sup>®</sup> is an ST trademark.

Figure 5. SH – 4-pin SNAPHAT<sup>®</sup> housing for 48 mAh battery & crystal, package outline



Note: Drawing is not to scale.

Table 4. SH – 4-pin SNAPHAT <sup>®</sup> housing for 48	hAh battery & crystal, package mechanical data
---	--

Symbol		mm			inches	
Symbol	Тур	Min	Мах	Тур	Min	Мах
A			9.779			0.385
A1		7.239	7.747		0.285	0.305
A2		6.477	6.985		0.255	0.275
A3		0.000	0.381		0.000	0.015
В		0.457	0.559		0.018	0.022
D		21.082	21.844		0.830	0.860
E		14.224	14.986		0.560	0.590
eA		15.545	15.951		0.612	0.628
eB		3.200	3.607		0.126	0.142
L		2.032	2.286		0.080	0.090
Т		6°	8°		6°	8°



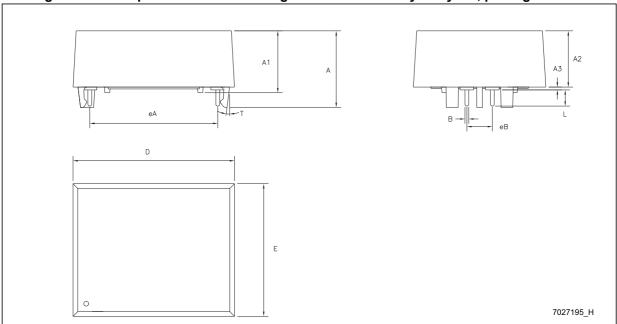


Figure 6. SH – 4-pin SNAPHAT<sup>®</sup> housing for 120 mAh battery & crystal, package outline

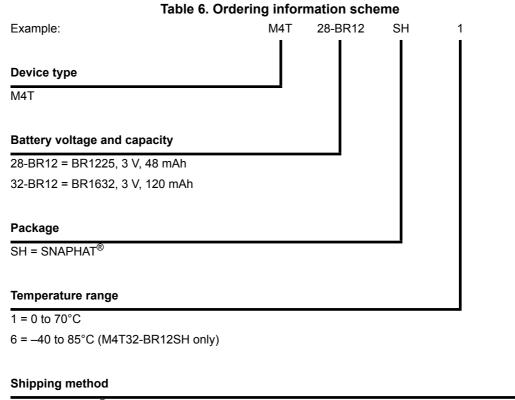
Note: Drawing is not to scale.

## Table 5. SH – 4-pin SNAPHAT $^{ extsf{B}}$ housing for 120 mAh battery & crystal, package mechanical data

Symb		mm			inches	
Symb	Тур	Min	Мах	Тур	Min	Max
A			10.541		N/A	0.415
A1		8.001	8.509		0.315	0.335
A2		7.239	7.747		0.285	0.305
A3		0.000	0.381		0.000	0.015
В		0.457	0.559		0.018	0.022
D		21.082	21.844		0.830	0.860
E		17.272	18.034		0.680	0.710
eA		15.545	15.951		0.612	0.628
eB		3.200	3.607		0.126	0.142
L		2.032	2.286		0.080	0.090
Т		6°	8°		6°	8°



### 6 Part numbering



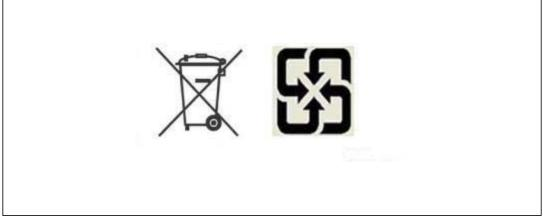
blank = Ecopack<sup>®</sup> package, tubes

For a list of available options (e.g., speed, package) or for further information on any aspect of this device, please contact the ST sales office nearest to you.



## 7 Environmental information

Figure 7. Recycling symbols



This product contains a non-rechargeable lithium (lithium carbon monofluoride chemistry) button cell battery fully encapsulated in the final product.

Recycle or dispose of batteries in accordance with the battery manufacturer's instructions and local/national disposal and recycling regulations.



# 8 Revision history

#### Table 7. Document revision history

Date	Revision	Changes	
Nov-1999	1	First issue	
01-Mar-2001	2	Reformatted	
04-Jun-2001	2.1	Basic textual changes from reformatting activity	
10-Jul-2001	2.2	Changes references to "supervisor" from "controller;" clarify temperature characteristics	
21-Jan-2002	2.3	Change to include crystal accuracy ( <i>Table 3</i> ); add text for SNAPHAT <sup>®</sup> insertion force tolerance and battery characteristics note	
20-Aug-2002	2.4	Updated insertion/extraction data (Figure 2)	
14-Mar-2003	2.5	Add pb-free note on page 1	
20-Nov-2008	3	Reformatted document; updated cover page, Section 5: Package mechanical data, Table 6; added Section 7: Environmental information.	
20-Feb-2014	4	Updated title, package representation on page 1, <i>Features</i> , <i>Description</i> , <i>Section 5: Package mechanical data</i> and <i>Section 7: Environmental information</i>	
		Removed tape and reel shipping option from <i>Features</i> and <i>Table 6:</i> Ordering information scheme	

