













high performance through-beam sensors > > >





					page
table of contents					2
optical sensor, amplifier					3
notes on 1 channel amplifiers					4
1 channel amplifier	1 x relay				5
1 channel amplifier	1 x relay	1 x pnp / npn			6
1 channel amplifier	1 x relay	1 x pnp / npn	time delay		7
1 channel amplifier	1 x relay		time delay	alarm output	8
1 channel automatic amplifier	1 x relay	1 x pnp / npn		alarm output	9
1 channel automatic amplifier	1 x relay	1 x pnp / npn	time delay	alarm output	10
1 channel automatic amplifier	1 x relay	1 x pnp / npn	teach-in	alarm output	11
1 channel measuring amplifier	1 x relay	1 x pnp / npn	0 to 10V DC		12
list of 1 channel amplifiers					13
notes on multiplex amplifiers					14
2 channel multiplexer	2 x relays				15
2 channel multiplexer	2 x relays		time delay		16
4 channel multiplexer		4 x pnp / npn	time delay		17
4 channel multiplexer	4 x relays		time delay		18
8 channel multiplexer		8 x pnp / npn	time delay		19
8 channel multiplexer	8 x relays		time delay		20
2 channel automatic multiplexer	2 x relays				21
8 channel automatic multiplexer	8 x relays		time delay	alarm output	22
list of multiplex amplifiers					23
transmitters and receivers					24
accessories					26



optical sensor, amplifier



PRODUCT: round devices: plastic

devices with thread: brass for connection to amplifier

DESIGN: 54 amplifier 100x75x110

58 amplifier 40x76.5x78.5 59 amplifier 149x75x110

transmitter, receiver Ø 10mm
transmitter, receiver M12x1
transmitter, receiver 12x12

Sensor

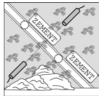
- plastic housing (design 10)
- metal housing brass, nickel-plated or stainless steel (design 12)
- connection to amplifier
- devices with thread to EURONORM
- large sensing range

Amplifier

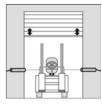
- up to 35m operating distance
- relay or transistor output
- alignment assistance using test function
- teach-in input
- test input to turn off the transmitter
- alarm output to soiling display
- 2-way selectable transmitter frequency
- 0 to 15s turn-on and turn-off delay
- 4-way selectable basic transmitting power
- selectable light-on / dark-on switching function
- automatic self-test
- plug-in base connection
- 2 year warranty!
- delivery in storage box

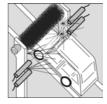
Function

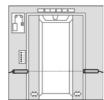
The high-performance through-beam sensor systems have been engineered specifically for applications where conventional light barriers have reached their limits. They excel in their extreme insensitivity to soiling and in their sensing range and are ideally suited to difficult applications, where up till now only compromise solutions have existed. Thanks to the high performance of the systems, significant penetration is ensured even under conditions of heavy soiling. Chips, dust, flour, oil or dirty water no longer present any obstacle. They are thus perfectly suited for applications in the wood and paper industry, for car-washes, for the control of bulk materials, in elevators, for door controls out in the open, in the food processing industry, etc.

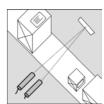












Each system comprises one sensor, one receiver and one amplifier. The transmitters and receivers, in various very compact rugged designs, can be accommodated in any construction.

Their large angle of beam spread facilitates their alignment with each other even for sensing ranges of 35m. At the same time they are insensitive to vibration, shock and a resulting loss of alignment.

The high level of user-friendliness is underlined by the ease of installation of the amplifier and sensors as well as by the uncomplicated operation of the devices.



notes on 1 channel amplifiers



The amplifiers operate with modulated infrared light that provides high external light shielding. The circuit has been laid out in a way that signals with the correct frequency and phase position will be the only ones recognised. This excludes any interference from other light barriers to the greatest extent. For applications where several light barriers of the same type are to be operated side by side there are versions with adjustable transmitting frequency. In addition to amplifiers with manual setting of the transmitting power, we also offer processor-controlled versions with automatic control.

alarm display

The red alarm display is permanently lit while the light passing stays uninterrupted and when the intensity display has been turned off for a few seconds. With automatic amplifiers it is turned on, if the transmitting power is at least 95% of the maximum transmitting power.

alarm output

A signal is transmitted before the output limit is reached. The red LED lights up on the amplifier at the same time. The system nevertheless continues to be fully functional.

analogue output

The analogue output helps with the alignment of the sensors and provides a voltage of 0-10V DC, which is proportional to the signal received.

turn-off delay

The turn-off delay is the period between release (light-on mode) or interruption (dark-on mode) of the infrared beam and the switching over of the switching output.

automatic mode

The amplifiers automatically adapt the transmitting power to the prevailing environmental conditions, permanently compensating 100% for any effects on the system resulting from interference. The switching point is constant over the full power band width and reproducible.

turn-on delay

The turn-on delay is the time period between interruption (light-on mode) or release (dark-on mode) of the infrared beam and the switching over of the switching output.

basic transmitting power

The devices have pre-set output ranges.

intensity display

The green intensity display is permanently lit whenever the transmitting power is sufficient. If the display flashes or goes out completely, then either the transmitting power has been set too low, the transmitter and/or receiver lenses are too soiled for the set transmitting power, the distance between transmitter and receiver is too great or the transmitter and receiver have been incorrectly adjusted out of tolerance.

manual operation

Using the control the user can set the transmitting power to the desired degree. Any change of the environmental conditions requires a readjustment.

permanent sensor monitoring

This device signals any sensor error cropping up during the operation (short circuit or interruption) by the lighting up of LEDs with specification of the error and sensor type. On some versions an additional error output will become active.

control system display

The green control system display is permanently lit while the automatic transmitting setting is active. Whenever it goes out the control has been stopped.

relay output

The relay output (change-over contact) comes in a floating version.

switching function

The switching function describes the behaviour of the switching output during an interruption of the infrared beam. In the dark-on mode "dark" an output signal is generated if the light beam is interrupted. In the lighton mode "light" no output signal is generated if the light beam is interrupted.

switching status display

The yellow switching status display lights up when the switching output is active.

transmitting frequency

The transmitting frequency is that frequency with which the light of the transmitter has been clocked.

transmitting and receiving connections

All transmitter and receiver connections of the amplifiers have short circuit protection. Even in case of an unintentional short circuit it is impossible to damage the device.

teach function

The teach function allows the user a programming of the switching output turn-off point. The object to be recognised must be placed between the sensors and the teach-in function is activated by pressing the button. The amplifier sets the switch-point in a way that the object is recognised. A transparent object, however, will not be recognised.

To test the functionality of the system, it is possible for example to switch off the transmitter using a PLC, in order to test if a status change is taking place on the relay or on the transistor output of this amplifier.

test function

Some of the automatic devices have a sensor monitoring function included to recognise functional errors or defects on the sensors. These can be activated by pushing the button of a test function. The amplifier signals the user whether or not an error is present with the transmitter or the receiver. For any non-existence of an error the test function will display the quality of the path. An LED has been provided for the display, which can flash 1 to 10 times with the flashing being proportional to the signal that is received.

transistor output

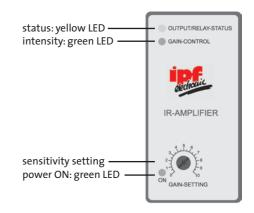
These outputs can be used as NPN output or PNP output depending on the external switching.



1 channel amplifier, relay output

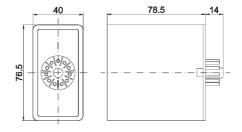


- up to 35m operating distance
- sensitivity adjustable with rotary knob
- relay output

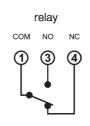


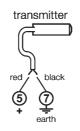
Technical data and list of articles	
24V DC / ±20% / 1.9W	OV580980
230V AC / ±10% / 3.8VA	OV584980
relay output	1 change-over contact: 5A / 230V AC (24V DC)
sampling frequency	18Hz
alarm output	•
measuring system	pulsed IR-light: 3.5kHz
transmitting power	-
operating distance	up to 35m depending on type of sensor
basic transmitting power	100%
teach input	-
turn-on / turn-off delay	-
switching function	light-on
test input	-
housing material	plastic
system of protection	IP40 to EN 60529
ambient temperature	-25°C to +50°C
connection	11pin plug-in base
transmitter and receiver / accessories	see pages 24 to 26

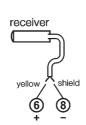
dimensional drawing









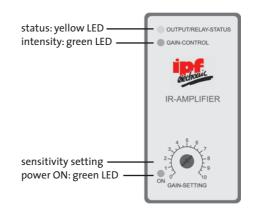








- up to 35m operating distance
- sensitivity adjustable with rotary knob
- relay output
- pnp / npn transistor output
- test input
- 4-way selectable transmitting frequency
- 20% / 100% selectable basic transmitting power
- selectable light-on / dark-on switching function



Technical data and list of articles	
24V DC / ±20% / 2.0W	OV580900
230V AC / ±10% / 4.2VA	OV584900
relay output sampling frequency	1 change-over contact: 5A / 230V AC (24V DC) 18Hz
transistor output AC device transistor output DC device sampling frequency	npn: 0.1A (30V DC) / pnp: 5mA (12V DC) npn / pnp: 0.1A (30V DC) 30Hz
alarm output	-
measuring system	pulsed IR-light: 3.5 / 3.8 / 4.0 / 4.4kHz
transmitting power	-
operating distance	up to 35m depending on type of sensor
basic transmitting power	20% / 100%
teach input	-
turn-on / turn-off delay	-
switching function	light-on / dark-on
test input	24V DC
housing material	plastic
system of protection	IP40 to EN 60529
ambient temperature	-25°C to +50°C
connection	11pin plug-in base
transmitter and receiver / accessories	see pages 24 to 26

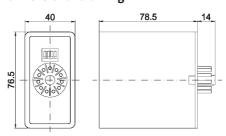
DIP switch position



1		2			3	4			
basic transmit	ting power	switching t	function	transmitting freque		uency			
20 %	ON	dark	ON	3.5 kHz	ON	ON			
20 %	ON		dark	dark	dark	ON dark ON	ON	3.8 kHz	ON
100 %	OFF light	light	OFF	4.0 kHz	OFF	ON			
100 %	OFF		OFF	4.4 kHz	OFF	OFF			

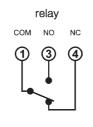
Manufacturer's setting: highlighted grey

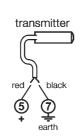
dimensional drawing

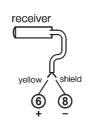


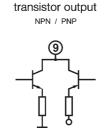
connection











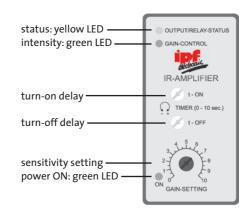


test input

1 channel amplifier, relay and transistor output, time delay



- up to 35m operating distance
- sensitivity adjustable with rotary knob
- relay output
- pnp / npn transistor output
- turn-on and turn-off delay
- test input
- 4-way selectable transmitting frequency
- 20% / 100% selectable basic transmitting power
- selectable light-on / dark-on switching function



Technical data and list of articles	
24V DC / ±20% / 2.0W	OV580905
230V AC / ±10% / 4.2VA	OV584905
relay output sampling frequency	1 change-over contact: 5A / 230V AC (24V DC) 12Hz
transistor output AC device transistor output DC device sampling frequency	npn: 0.1A (30V DC) / pnp: 5mA (12V DC) npn / pnp: 0.1A (30V DC) 20Hz
alarm output	-
measuring system	pulsed IR-light: 3,5 / 3,8 / 4,0 / 4,4kHz
transmitting power	-
operating distance	up to 35m depending on type of sensor
basic transmitting power	20% / 100%
teach input	-
turn-on / turn-off delay	0 to 10s
switching function	light-on / dark-on
test input	24V DC
housing material	plastic
system of protection	IP40 to EN 60529
ambient temperature	-25°C to +50°C
connection	11pin plug-in base
transmitter and receiver / accessories	see pages 24 to 26

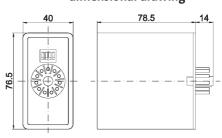
DIP switch position



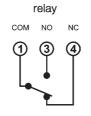
1		2			3	4
basic transmit	basic transmitting power		function	transmitting frequence		uency
20 %	ON	dark	ON	3.5 kHz	ON	ON
20 70	ON		dark	ON Gark ON	3.8 kHz	ON
100 %	OFF light	light	OFF	4.0 kHz	OFF	ON
100 %	OFF		light OFF	4.4 kHz	OFF	OFF

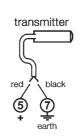
Manufacturer's setting: highlighted grey

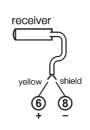
dimensional drawing

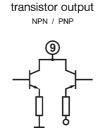














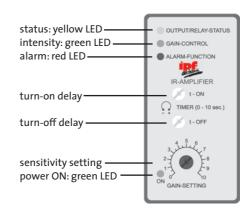








- up to 35m operating distance
- sensitivity adjustable with rotary knob
- relay output
- pnp / npn transistor output
- turn-on and turn-off delay
- alarm output to soiling display
- 4-way selectable transmitting frequency
- 20% / 100% selectable basic transmitting power
- selectable light-on / dark-on switching function



Technical data and list of articles	
24V DC / ±20% / 2.0W	OV580907
relay output sampling frequency	1 change-over contact: 5A / 230V AC (24V DC) 12Hz
transistor output AC device transistor output DC device sampling frequency	npn: 0.1A (30V DC) / pnp: 5mA (12V DC) npn / pnp: 0.1A (30V DC) 20Hz
alarm output AC device alarm output DC device	npn: 0.1A (30V DC) / pnp: 5mA (12V DC) npn / pnp: 0.1A (30V DC)
measuring system	pulsed IR-light: 3.5 / 3.8 / 4.0 / 4.4kHz
transmitting power	-
operating distance	up to 35m depending on type of sensor
basic transmitting power	20% / 100%
teach input	-
turn-on / turn-off delay	0 to 10s
switching function	light-on / dark-on
test input	-
housing material	plastic
system of protection	IP40 to EN 60529
ambient temperature	-25°C to +50°C
connection	11pin plug-in base
transmitter and receiver / accessories	see pages 24 to 26

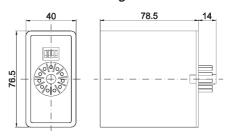
DIP switch position



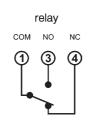
1	1		2		3	4		
pasic transmit	pasic transmitting power		switching function		transmitting frequency			
20 %	ON	4-4-	ON	3.5 kHz	ON	ON		
20 %	ON	dark	dark	ON dark	ON dark ON	3.8 kHz	ON	OFF
100 %	OFF light	OFF light OFF	OFF	4.0 kHz	OFF	ON		
100 %			light	light	light	- light	OFF	4.4 kHz

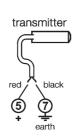
Manufacturer's setting: highlighted grey

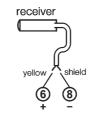
dimensional drawing

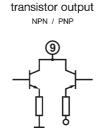


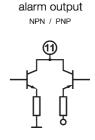








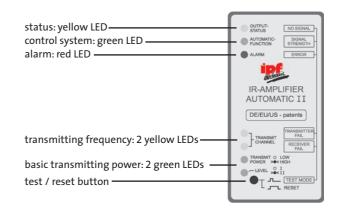




1 channel automatic amplifier, relay, transistor and alarm output



- up to 25m operating distance
- npn / pnp transistor switching output
- relay output
- alignment assistance using test function
- test input to turn off the transmitter
- alarm output to soiling display
- 2-way selectable transmitting frequency
- 4-way selectable basic transmitting power
- selectable light-on / dark-on switching function
- automatic self-test



Technical data and list of articles					
24V DC / ±20% / 2.2W	OV580510	OV580910			
230V AC / ±10% / 4.8VA	OV584510	OV584910			
transistor output sampling frequency	npn/pnp, max. 30V DC / 100mA Low: 20Hz / High: 11Hz				
relay output sampling frequency		1 change-over contact : 5A / 230V AC (24V DC) Low: 20Hz / High: 11Hz			
alarm output	pnp, 24V DC / DC	C:100mA, AC: 5mA			
measuring system	pulsed IR-light: 3.7kHz / 4.1kHz selectable				
transmitting power	automatic setting				
operating distance	up to 25m depending on type of sensor				
basic transmitting power	Low 1 / Low 2 /	High 1 / High 2			
teach input		-			
turn-on / turn-off delay		-			
switching function	selectable (no / no	:) light-on / dark-on			
test input	0 to 3	30V DC			
housing material	pla	estic			
system of protection	IP40 to E	EN 60529			
ambient temperature	-25°C t	o +50°C			
connection	11pin plu	ug-in base			
transmitter and receiver / access	ories see page	s 24 to 26			


DIP switch position

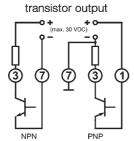
	1	2	3		4	,
basic transmitting power		switching function		transm.frequency		
High 2	ON	ON	dark	ON	4,1 kHz	ON
High 1	ON	OFF	dark	ON	4,1 KHZ	ON
Low 2	OFF	ON	light	OEE	3,7 kHz	OFF
Low 1	OFF	OFF	light	OFF	3,7 KHZ	OFF

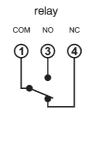
Manufacturer's setting: highlighted grey

connection

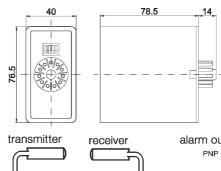


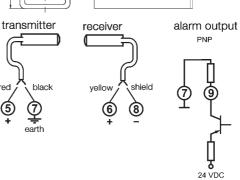


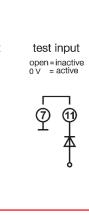




dimensional drawing





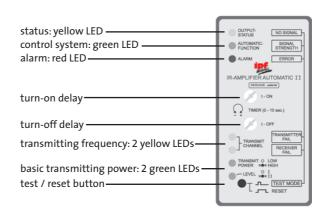






1 channel automatic amplifier, relay, transistor and alarm output, time delay

- up to 25m operating distance
- npn / pnp transistor switching output
- relay output
- alignment assistance using test function
- turn-on and turn-off delay
- test input to turn off the transmitter
- alarm output to soiling display
- 2-way selectable transmitting frequency
- 4-way selectable basic transmitting power
- selectable light-on / dark-on switching function
- automatic self-test



Technical data and list of articles

24V DC / ±20% / 2.2W	OV580515	OV580915			
230V AC / ±10% / 4.8VA	OV584515	OV584915			
transistor output sampling frequency	npn/pnp, max. 30V DC / 100mA Low: 20Hz / High: 11Hz				
relay output sampling frequency		1 change-over contact: 5A / 230V AC (24V DC) Low: 20Hz / High: 11Hz			
alarm output	pnp, 24V DC / DC	: 100mA, AC: 5mA			
measuring system	pulsed IR-light: 3.7kHz / 4.1kHz selectable				
transmitting power	automatic setting				
operating distance	up to 25m depending on type of sensor				
basic transmitting power	Low 1 / Low 2 / High 1 / High 2				
teach input		-			
turn-on / turn-off delay	0 to	10s			
switching function	selectable (no / nc) light-on / dark-on			
test input	0 to 3	0V DC			
housing material	pla	stic			
system of protection	IP40 to EN 60529				
ambient temperature	-25°C to +50°C				
connection	11pin plug-in base				
transmitter and receiver / accessories	see page	s 24 to 26			

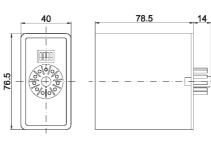
DIP switch position



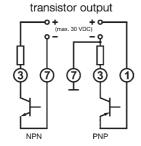
	1	2	3		4	
basic transmitting power		switching function		transm.frequency		
High 2	ON	ON	dark	ON	4,1 kHz	ON
High 1	ON	OFF	dark	ON	4,1 KHZ	ON
Low 2	OFF	ON	light	OFF	3,7 kHz	OFF
Low 1	OFF	OFF	light	OFF	3,7 KHZ	OFF

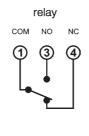
Manufacturer's setting: highlighted grey

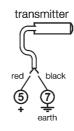
dimensional drawing

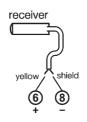


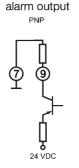


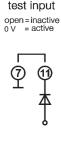










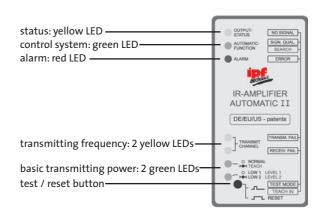




1 channel automatic amplifier, relay, transistor and alarm output, teach-in



- up to 25m operating distance
- npn / pnp transistor switching output
- relay output
- alignment assistance using test function
- teach-In
- test input to turn off the transmitter
- alarm output to soiling display
- 2-way selectable transmitting frequency
- 2-way selectable basic transmitting power
- selectable light-on / dark-on switching function
- automatic self-test



Technical data and list of articles				
24V DC / ±20% / 2.2W	OV580530	OV580930		
230V AC / ±10% / 4.8VA	OV584530	OV584930		
transistor output sampling frequency	npn/pnp, max. 30V DC / 100mA 20Hz			
relay output sampling frequency		1 change-over contact: 5A / 230V AC (24V DC) 20Hz		
alarm output	pnp, 24V DC / DC:	100mA, AC: 5mA		
measuring system	pulsed IR-light: 3.7kHz / 4.1kHz selectable			
transmitting power	automatic setting			
operating distance	up to 25m dependir	ng on type of sensor		
basic transmitting power	Low 1 /	Low 2		
teach input	Level 1 /	Level 2		
turn-on / turn-off delay	-			
switching function	selectable (no / nc)	light-on / dark-on		
test input	0 to 30	DV DC		
housing material	plas	stic		
system of protection	IP40 to E	N 60529		
ambient temperature	-25°C to) +50°C		
connection	11pin plu	g-in base		
transmitter and receiver / accessories	see pages	24 to 26		

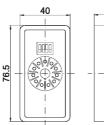
DIP switch position

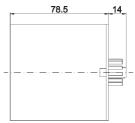



	1	2	3		4		
operation mode		switching function		transm. frequency			
Teach 2	ON	ON	dorle	ON	4,1 kHz	ON	
Teach 1	ON	OFF	dark	ON	4,1 KHZ	ON	
Low 2	OFF	ON	light	OFF	3.7 kHz	OFF	
Low 1	OFF	OFF	lignt	OFF	3,7 KHZ	OFF	

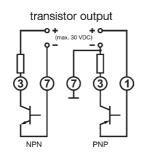
Manufacturer's setting: highlighted grey

dimensional drawing

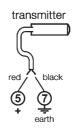


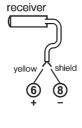


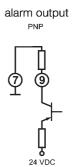


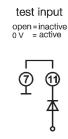










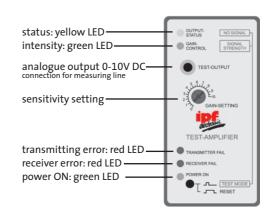






1 channel measuring amplifier, relay, transistor and analogue output

- sensor alignment and test function via 0 to 10V DC analogue output (connection of a measuring device)
- up to 35m operating distance
- relay output
- pnp / npn transistor output
- test input
- sensitivity adjustable with rotary knob
- 2-way selectable transmitting frequency
- 20% / 100% selectable basic transmitting power
- selectable light-on / dark-on mode



Technical data and list of articles	
24V DC / +20% / 2.0W	OV580080
230V AC / +10% / 4.2VA	OV584080
relay output sampling frequency	1 change-over contact / 5A / 230V AC (24V DC) 18Hz
transistor output AC device transistor output DC device sampling frequency	npn: 0.1A (30VDC), pnp: 5mA (12V DC) npn / pnp: 0.1A (30V DC) 30Hz
analogue output	0 to 10 / 10 to 0V DC
alarm output	-
measuring system	pulsed IR-light: 3.5 / 4.4kHz selectable
transmitting power	-
operating distance	up to 35m depending on type of sensor
basic transmitting power	20% / 100%
teach input	-
turn-on / turn-off delay	-
switching function	light-on / dark-on
test input	24V DC
housing material	plastic
system of protection	IP40 to EN 60529
ambient temperature	-25°C to +50°C
transmitter and receiver / accessories	see pages 24 to 26

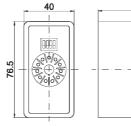
DIP switch position

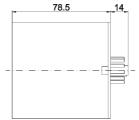


1		2		3		4	
bas transm pow	itting	switc func		outp volta			
20%	ON	dark	ON	10-0V	ON	3,5kHz	ON
100%	OFF	light	OFF	0-10V	OFF	4,4kHz	OFF

Manufacturer's setting: highlighted grey

dimensional drawing



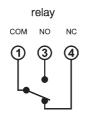


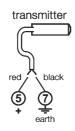
connection

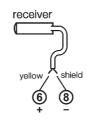


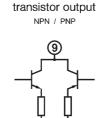














test input



list of 1 channel amplifiers



PRODUCT	amplifier, des	ign 58						
article-no.	design	description	comment	housing	voltage	output	connection	fig.
OV580980	40x76.5x78.5	amplifier	low cost	plastic	24V DC	relay	plug-in base 11pin	1
OV584980	40x76.5x78.5	amplifier	low cost	plastic	230V AC	relay	plug-in base 11pin	1
OV580900	40x76.5x78.5	amplifier	standard	plastic	24V DC	relay, pnp/npn	plug-in base 11pin	2
OV584900	40x76.5x78.5	amplifier	standard	plastic	230V AC	relay, pnp/npn	plug-in base 11pin	2
OV580905	40x76.5x78.5	amplifier	standard, time 0-10s	plastic	24V DC	relay, pnp/npn	plug-in base 11pin	2
OV584905	40x76.5x78.5	amplifier	standard, time 0-10s	plastic	230V AC	relay, pnp/npn	plug-in base 11pin	2
OV580907	40x76.5x78.5	amplifier	standard, time 0-10s	plastic	24V DC	relay, pnp/npn	plug-in base 11pin	2
OV580510	40x76.5x78.5	amplifier	autom control	plastic	24V DC	pnp/npn, alarm	plug-in base 11pin	2
OV580910	40x76.5x78.5	amplifier	autom control	plastic	24V DC	relay, alarm	plug-in base 11pin	2
OV584510	40x76.5x78.5	amplifier	autom control	plastic	230V AC	pnp/npn, alarm	plug-in base 11pin	2
OV584910	40x76.5x78.5	amplifier	autom control	plastic	230V AC	relay, alarm	plug-in base 11pin	2
OV580515	40x76.5x78.5	amplifier	autom control,time0-10s	plastic	24V DC	pnp/npn, alarm	plug-in base 11pin	2
OV580915	40x76.5x78.5	amplifier	autom control,time0-10s	plastic	24V DC	relay, alarm	plug-in base 11pin	2
OV584515	40x76.5x78.5	amplifier	autom control,time0-10s	plastic	230V AC	pnp/npn, alarm	plug-in base 11pin	2
OV584915	40x76.5x78.5	amplifier	autom control,time0-10s	plastic	230V AC	relay, alarm	plug-in base 11pin	2
OV580530	40x76.5x78.5	amplifier	autom control,teach-in	plastic	24V DC	pnp/npn, alarm	plug-in base 11pin	2
OV580930	40x76.5x78.5	amplifier	autom control,teach-in	plastic	24V DC	relay, alarm	plug-in base 11pin	2
OV584530	40x76.5x78.5	amplifier	autom control,teach-in	plastic	230V AC	pnp/npn, alarm	plug-in base 11pin	2
OV584930	40x76.5x78.5	amplifier	autom control,teach-in	plastic	230V AC	relay, alarm	plug-in base 11pin	2
OV580080	40x76.5x78.5	amplifier	test, ow as standard	plastic	24V DC	analogue, 0-10V DC	plug-in base 11pin	2
OV584080	40x76.5x78.5	amplifier	test, ow as standard	plastic	230V AC	analogue, 0-10V DC	plug-in base 11pin	2

fig. 1

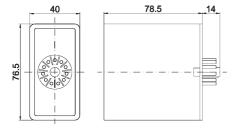
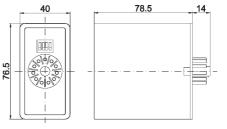


fig. 2





notes on multiplex amplifiers



The multiplexers of the OV series operate, as the name already suggests, in multiplex mode. The connected light barriers are addressed one after the other in such a way that they do not mutually influence each other. In both the 4 and 8 channel versions it is even possible to increase their number by connecting them in series. As before, some of the devices are processor-controlled and operate with modulated infrared light, which provides high external light shielding. The switching operation has been laid out in such a way that only signals of the correct frequency and phase position are recognised.

alarm display

see alarm output

alarm output "alarm"

Prior to reaching the output limit a signal is emitted. At the same time, a red LED lights up on the amplifier. The system nevertheless continues to be fully functional.

turn-off delay

The turn-off delay is the period between release (light-on mode) or interruption (dark-on mode) of the infrared beam and the switching over of the switching output.

automatic mode

The automatic amplifiers represent a logical further development of the light barrier amplifiers. The amplifiers automatically adapt the transmitting power to the prevailing environmental conditions, permanently compensating 100% for any effects on the system resulting from interference. The switching point is constant over the full power band width and reproducible.

turn-on delay

The turn-on delay is the time period between interruption (light-on mode) or release (dark-on mode) of the infrared beam and the switching over of the switching output.

basic transmitting power

The devices have pre-set output ranges.

intensity display

The green intensity display is permanently lit whenever the transmitting power is sufficient. If the display flashes or goes out completely, then either the transmitting power has been set too low, the transmitter and/or receiver lenses are too soiled for the set transmitting power, the distance between transmitter and receiver is too great or the transmitter and receiver have been incorrectly adjusted out of tolerance.

light curtain

Only one relay or transistor output (channel 1) will react in the case that one of the light barriers is interrupted.

manual operation

Using potentiometers the user is able to set the transmitting power to the desired degree. Any change of environmental conditions requires a readjustment.

master-slave operation

The number of light barriers can be increased even further by connecting multiplexers in series.

control system display

The green control system display is permanently lit while the automatic transmitting setting is active. Whenever it goes out the control has been stopped.

relay output

The relay output, executed as a make contact or a changeover contact (depending on the type), comes in a floating version that reacts to any interruption of the light barrier.

switching function

The switching function describes the behaviour of the switching output in case of the infrared beam has been interrupted. In the dark-on mode "dark" an output signal is generated if the light beam is interrupted. In the light-on mode "light" no output signal is generated if the light beam is interrupted.

turn-on / turn-off delay

The turn-on delay or turn-off delay delays the reaction of the output by a time that is adjustable between 0...15s.

switching status display

The yellow switching status display lights up when the switching output is active.

transmitting frequency

The transmitting frequency is the frequency with which the amplifier transmits. Some versions can be operated with different frequencies.

transmitting and receiving connections

All transmitter and receiver connections of the amplifiers have short circuit protection. Even in case of an unintentional short circuit it is impossible to damage the device.

test function

The amplifier signals the user whether or not an error has cropped up on the transmitter or the receiver side. For any non-existence of an error the test function will display the quality of the passing. A LED has been provided for the display, which can flash 1 to 10 times with the flashing being proportional to the signal that is received.

transistor output

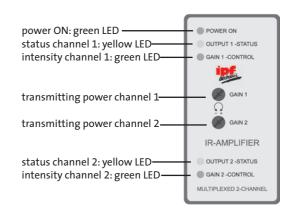
These outputs can be used as NPN output or PNP output depending on the external switching.



2 channel multiplexer, relay output



- up to 30m operating distance
- sensitivity adjustable with rotary knob for each channel
- 1 relay output for each channel
- 20% / 100% selectable basic transmitting power
- selectable light-on / dark-on switching function for each channel
- 16msec / 8msec selectable multiplex speed



Technical data and list of articles	
24V DC / ±20% / 2.0W	OV580920
230V AC / ±10% / 4.1VA	OV584920
relay output sampling frequency	2 x make contacts: 5A / 230V AC (24V DC) 20Hz
alarm output	•
measuring system	modulated IR-light, 4kHz
operating distance	up to 30m depending on type of sensor
multiplex speed	16msec / 8msec
master-slave operation	+
light curtain function	-
basic transmitting power	20% / 100%
turn-on / turn-off delay	-
switching function	light-on / dark-on
housing material	plastic
system of protection	IP40 to EN 60529
ambient temperature	-25°C to +50°C
connection	11pin plug-in base
transmitter and receiver / accessories	see pages 24 to 26

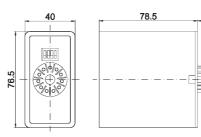
DIP switch position



1		2		3		4	
SW	/itching	function	on basic			transmitting Multiplex	
chanr	nel 1	chanr	nel 2	pov		speed	
dark	ON	dark	ON	100%	ON	16 ms	ON
light	OFF	light	OFF	20%	OFF	8 ms	ON

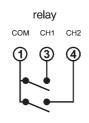
Manufacturer's setting: highlighted grey

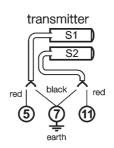
dimensional drawing

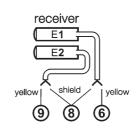



















- up to 30m operating distance
- sensitivity adjustable with rotary knob for each channel
- 1 relay output for each channel
- turn-on and turn-off delay adjustable for each channel
- 20% / 100% selectable basic transmitting power
- selectable light-on / dark-on switching function for each channel
- 16msec / 8msec selectable multiplex speed



Technical data and list of articles	
24V DC / ±20% / 2.0W	OV580925
230V AC / ±10% / 4.1VA	OV584925
relay output sampling frequency	2 x make contacts: 5A / 230V AC (24V DC) 20Hz
alarm output	-
measuring system	modulated IR-light, 4kHz
operating distance	up to 30m depending on type of sensor
multiplex speed	16msec / 8msec
master-slave operation	•
light curtain function	-
basic transmitting power	20% / 100%
turn-on / turn-off delay	0 to 15sec
switching function	light-on / dark-on
housing material	plastic
system of protection	IP40 to EN 60529
ambient temperature	-25°C to +50°C
connection	11pin plug-in base
transmitter and receiver / accessories	see pages 24 to 26

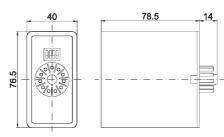
DIP switch position



1		2	2 3		3		
sv	vitching	function	ı	bas		multiplex	
chann	nel 1	chanr	nel 2	transmitting power		speed	
dark	ON	dark	ON	100%	ON	16 ms	ON
light	OFF	light	OFF	20%	OFF	8 ms	ON

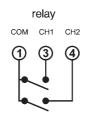
Manufacturer's setting: highlighted grey

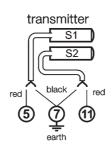
dimensional drawing

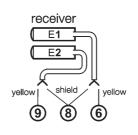










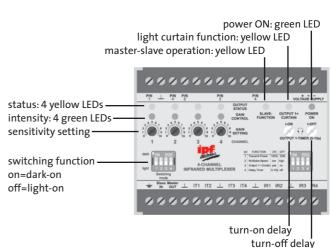




4 channel multiplexer, transistor output, time delay



- up to 30m operating distance
- sensitivity adjustable with rotary knob for each channel
- 1 pnp / npn transistor switching output for each channel
- turn-on and turn-off delay for channel 1
- 20% / 100% selectable basic transmitting power
- selectable light-on / dark-on switching function for each channel
- 32msec / 16msec selectable multiplex speed
- master-slave operation
- light curtain function



		1 11		4 * 1
Technical	l data :	and lie	t ot ar	TICLAC
	i uata d		ı vı aı	1414145

24V DC / +20% / 4.5W	OV540520
transistor output	4x npn/pnp, max. 30V DC / 20mA
sampling frequency	28Hz
alarm output	-
measuring system	modulated IR-light, 4kHz
operating distance	up to 30m depending on type of sensor
multiplex speed	32msec / 16msec
master-slave operation	yes
light curtain function	yes
basic transmitting power	20% / 100%
turn-on / turn-off delay	0 to 15sec
switching function	light-on / dark-on
housing material	plastic
system of protection	IP40 to EN 60529
ambient temperature	-25°C to +50°C
connection	terminal strip 4mm²
transmitter and receiver / accessories	see pages 24 to 26

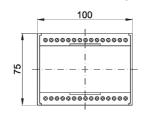
DIP switch position

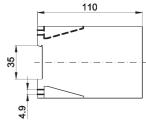


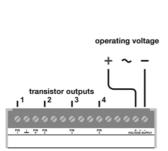
1	1 2 3		4							
bas transm pow	itting	multi spe		light curtain		l light l		turn	turn-on / turn-off delay	
100%	ON	32 ms	ON	Ein	ON	Ein	ON			
20%	OFF	16 ms	OFF	Aus	OFF	Aus	OFF			

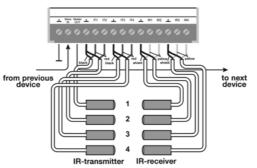
Manufacturer's setting: highlighted grey

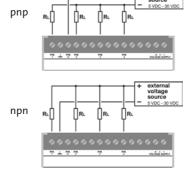
dimensional drawing



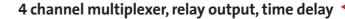






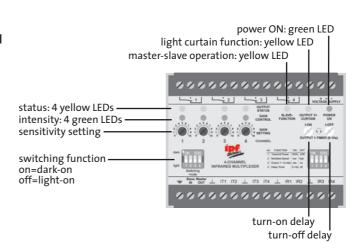








- up to 30m operating distance
- sensitivity adjustable with rotary knob for each channel
- 1 relay output for each channel
- turn-on and turn-off delay for channel 1
- 20% / 100% selectable basic transmitting power
- selectable light-on / dark-on switching function for each channel
- 32msec / 16msec selectable multiplex speed
- master-slave operation
- light curtain function



Technical data and list of articles	
24V DC / ±20% / 4.5W	OV540920
230V AC / ±10% / 6VA	OV544920
relay output sampling frequency	4x change-over contacts: 5A, 230V AC (24V DC) 20Hz
alarm output	-
measuring system	modulated IR-light, 4kHz
operating distance	up to 30m depending on type of sensor
multiplex speed	32msec / 16msec
master-slave operation	yes
light curtain function	yes
basic transmitting power	20% / 100%
turn-on / turn-off delay	0 to 15sec
switching function	light-on / dark-on
housing material	plastic
system of protection	IP20 to EN 60529
ambient temperature	-25°C to +50°C
connection	terminal strip 4mm²
transmitter and receiver / accessories	see pages 24 to 26

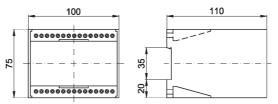
DIP switch position

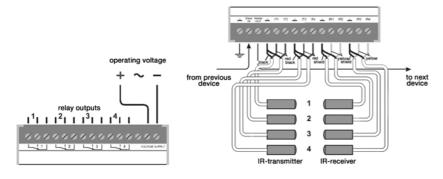


1		2		3		4	
bas transm pow	itting	multiplex speed		light curtain		turn- turn- dela	-off
100%	ON	32 ms	ON	Ein	ON	Ein	ON
20%	OFF	16 ms	OFF	Aus	OFF	Aus	OFF

Manufacturer's setting: highlighted grey

dimensional drawing





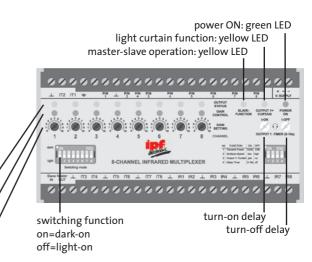


8 channel multiplexer, transistor output, time delay



- up to 30m operating distance
- sensitivity adjustable with rotary knob for each channel
- 1 pnp / npn transistor switching output for each channel
- turn-on and turn-off delay for channel 1
- 20% / 100% selectable basic transmitting power
- selectable light-on / dark-on switching function for each channel
- 68msec / 34msec selectable multiplex speed
- master-slave operation
- light curtain function

status: 8 yellow LEDs intensity: 8 green LEDs sensitivity setting



Technical data and list of articles

24V DC / ± 20% / 8.0W	OV590520
transistor output sampling frequency	8x npn/pnp, max. 30V DC / 100mA 15Hz
alarm output	
measuring system	modulated IR-light, 4kHz
operating distance	up to 30m depending on type of sensor
multiplex speed	68msec / 34msec
master-slave operation	yes
light curtain function	yes
basic transmitting power	20% / 100%
turn-on / turn-off delay	0 to 15sec
switching function	light-on / dark-on
housing material	plastic
system of protection	IP20 to EN 60529
ambient temperature	-25°C to +50°C
connection	terminal strip 4mm²
transmitter and receiver / accessories	see pages 24 to 26

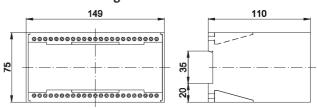
DIP switch position

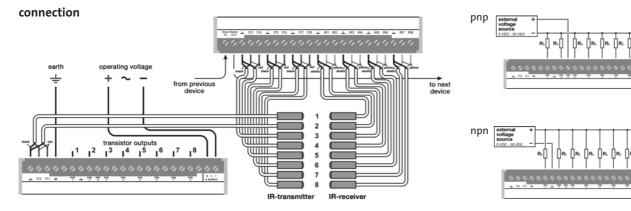


1	1		2		3		
bas transm pow	itting	multij spe		ligl curt		turn- turn- dela	-off
100%	ON	68 ms	ON	Ein	ON	Ein	ON
20%	OFF	34 ms	OFF	Aus	OFF	Aus	OFF

Manufacturer's setting: highlighted grey

dimensional drawing







ipf electronic gmbh

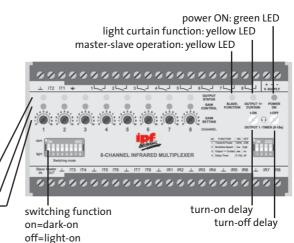
Kalver Straße 27 58515 Lüdenscheid fon +49 (0) 2351 / 9365-0 fax +49 (0) 2351 / 936519 www.ipf-electronic.de e-mail: info@ipf-electronic.de Subject to alteration! k01/006 – 02/06 – page 19





- up to 30m operating distance
- sensitivity adjustable with rotary knob for each channel
- 1 relay output for each channel
- turn-on and turn-off delay for channel 1
- 20% / 100% selectable basic transmitting power
- selectable light-on / dark-on switching function for each channel
- 68msec / 34msec selectable multiplex speed
- master-slave operation
- light curtain function

status: 8 yellow LEDs intensity: 8 green LEDs sensitivity setting



Techr	nical	2 2	0.0	ict c	it ar		ac.
	шчан	50 01		IPAT.	/III (311	212	

24V DC / ±20% / 8.0W	OV590920
230V AC / ±10% / 10VA	OV594920
relay output sampling frequency	8 x make contacts (NO), each 5A, 230V AC (24V DC) 15Hz
alarm output	-
measuring system	modulated IR-light, 4kHz
operating distance	up to 30m depending on type of sensor
multiplex speed	68msec / 34msec
master-slave operation	yes
light curtain function	yes
basic transmitting power	20% / 100%
turn-on / turn-off delay	0 to 15sec
switching function	light-on / dark-on
housing material	plastic
system of protection	IP20 to EN 60529
ambient temperature	-25°C to +50°C
connection	terminal strip 4mm²
transmitter and receiver / accessories	see pages 24 to 26

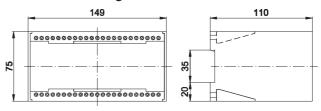
DIP switch position

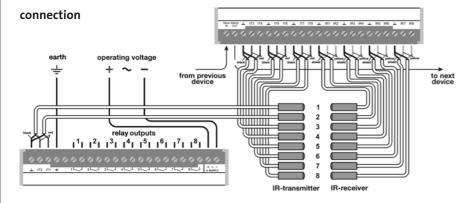


	1			3		4	
bas transn pov	nitting	multiplex speed		light curtain		turn- turn- dela	off
100%	ON	68 ms	ON	Ein	ON	Ein	ON
20%	OFF	34 ms	OFF	Aus OFF		Aus	OFF

Manufacturer's setting: highlighted grey

dimensional drawing



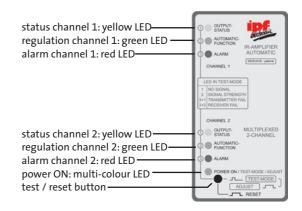




2 channel automatic multiplexer, relay output



- up to 23m operating distance
- automatic transmitting power switchover
- test function to review the quality of the light passing and mounting
- 1 relay output for each channel
- 4-way selectable basic transmitting power
- selectable light-on / dark-on switching function for each channel



Technical data and list of articles	
24V DC / ±20% / 2.0W	OV580940
230V DC / ±10% / 4VA	OV584940
relay output reaction time	2 x make contacts: 5A / 230V AC (24V DC) max. 8msec
alarm output	-
measuring system	modulated IR-light, 4kHz
operating distance	up to 23m depending on type of sensor
multiplex speed	4msec
master-slave operation	-
light curtain function	-
basic transmitting power	low 1 / low 2 / high 1 / high 2
turn-on / turn-off delay	-
switching function	light-on / dark-on
housing material	plastic
system of protection	IP40 to EN 60529
ambient temperature	-25°C to +50°C
connection	11pin plug-in base
transmitter and receiver / accessories	see pages 24 to 26

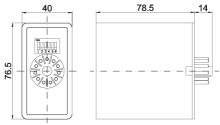
DIP switch position

dimensional drawing



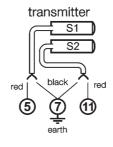
	1	2		3		4	5		6
channel 1 switchin basic transmitting power function					basic tran	-	hannel power	2 switch function	
High 2	ON	ON	dark	ON	High 2	ON	ON	dark	ON
High 1	ON	OFF	uark	ON	High 1	OFF	OFF	Uaik	ON
Low 2	OFF	ON	light	OFF	Low 2	ON	ON	light	OFF
Low 1	OFF	OFF	"gin	OFF	Low 1	OFF	OFF	- ngin	OFF

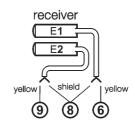
Manufacturer's setting: highlighted grey













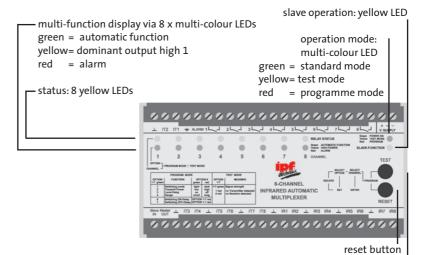


8 channel automatic multiplexer, relay and alarm output, time delay

- up to 20m operating distance
- automatic transmitting power setting
- test function to review the quality of the light passing and mounting
- 1 relay output for each channel
- programmable turn-on, turn-off, control delay for each channel
- programmable light-on / dark-on switching function for each channel
- programmable 2-way basic transmitting power

transmitter and receiver / accessories

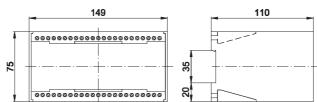
master-slave operation

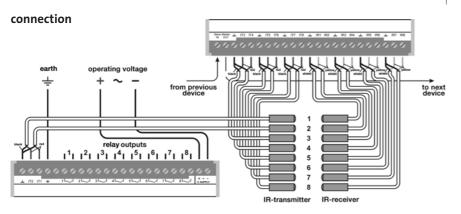


Technical data and list of articles 24V DC / ±20% / 8.0W OV590935 230V AC / ±10% / 10VA OV594935 relay output 8 x make contacts (NO), each 5A, 230V AC (24V DC) sampling frequency alarm output pnp, 24V DC / 100mA (AC: 5mA) modulated IR-light, 4kHz measuring system up to 20m depending on type of sensor operating distance multiplex speed 34msec master-slave operation yes light curtain function basic transmitting power low / high turn-on / turn-off delay 0 to 7sec light-on / dark-on switching function housing material plastic IP20 to EN 60529 system of protection ambient temperature -25°C to +50°C connection terminal strip 4mm²

dimensional drawing

see pages 24 to 26







ipf electronic gmbh

Kalver Straße 27 58515 Lüdenscheid fon +49 (0) 2351 / 9365-0 fax +49 (0) 2351 / 936519

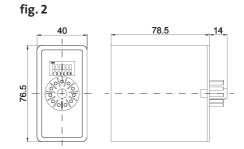
test button

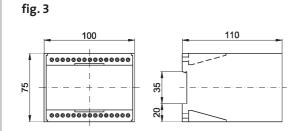
list of multiplex amplifiers



PRODUCT:	amplifier multi	plex, design 5	4, 58, 59					
article-no.	design	description	comment	housing	voltage	output	connection	fig.
OV580920	40x76.5x78.5	multiplexer	2way	plastic	24V DC	2 relays	plug-in base 11pin	1
OV584920	40x76.5x78.5	multiplexer	2way	plastic	230V AC	2 relays	plug-in base 11pin	1
OV580925	40x76.5x78.5	multiplexer	2way, time 0-15sec	plastic	24V DC	2 relays	plug-in base 11pin	1
OV584925	40x76.5x78.5	multiplexer	2way, time 0-15sec	plastic	230V AC	2 relays	plug-in base 11pin	1
OV580940	40x76.5x78.5	multiplexer	2way, auto	plastic	24V DC	2 relays	plug-in base 11pin	2
OV584940	40x76.5x78.5	multiplexer	2way, auto	plastic	230V AC	2 relays	plug-in base 11pin	2
OV540520	100x75x110	multiplexer	4way, time 0-15sec	plastic	24V DC	4 pnp/npn	terminals	3
OV540920	100x75x110	multiplexer	4way, time 0-15sec	plastic	24V DC	2 relays	terminals	3
OV544920	100x75x110	multiplexer	4way, time 0-15sec	plastic	230V AC	2 relays	terminals	3
OV590520	149x75x110	multiplexer	8way, time 0-15sec	plastic	24V DC	8 pnp/npn	terminals	4
OV590920	149x75x110	multiplexer	8way, time 0-15sec	plastic	24V DC	8 relays	terminals	4
OV594920	149x75x110	multiplexer	8way, time 0-15sec	plastic	230V AC	8 relays	terminals	4
OV590935	149x75x110	multiplexer	8way, time 0-7sec	plastic	24V DC	8 relays	terminals	4
OV594935	149x75x110	multiplexer	8way, time 0-7sec	plastic	230V AC	8 relays	terminals	4

fig. 1





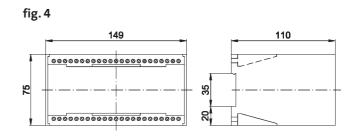




fig. 1




fig. 2

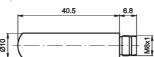


fig. 3

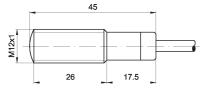


fig. 4

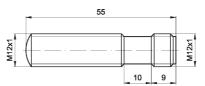


fig. 5

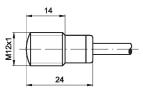


fig. 6

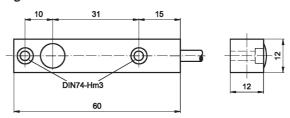
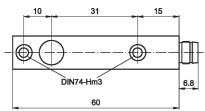


fig. 7





PRODUCT: threaded, round and rectangular devices, design 10, 12 and 13									
article-no.	design	description	comment	length	housing	voltage	sn	connection	fig.
OS106001	Ø 10mm	transmitter		45	plastic	connection to amplifier		5m cable	1
OE106001	Ø 10mm	receiver	15Hz	45	plastic	connection to amplifier	*	5m cable	1
OS106003	Ø 10mm	transmitter		45	plastic	connection to amplifier		15m cable	1
OE106003	Ø 10mm	receiver	15Hz	45	plastic	connection to amplifier	*	15m cable	1
OS106070	Ø 10mm	transmitter		47,3	plastic	connection to amplifier		M8-connector	2
OE106070	Ø 10mm	receiver	15Hz	47,3	plastic	connection to amplifier	*	M8-connector	2
OS126001	M12x1	transmitter		45	brass, n-pltd	connection to amplifier		5m cable	3
OS126101	M12x1	transmitter	light emission 6°	45	stainless steel	connection to amplifier		5m cable	3
OE126001	M12x1	receiver	15Hz	45	brass, n-pltd	connection to amplifier	*	5m cable	3
OS126003	M12x1	transmitter		45	brass, n-pltd	connection to amplifier		15m cable	3
OE126003	M12x1	receiver	15Hz	45	brass, n-pltd	connection to amplifier	*	15m cable	3
OS126020	M12x1	transmitter		55	stainless steel	connection to amplifier		M12-connector	4
OE126020	M12x1	receiver	15Hz	55	stainless steel	connection to amplifier	*	M12-connector	4
OS126303	M12x1	transmitter	light emission 6°	25	brass, n-pltd	connection to amplifier		15m cable	5
OE126303	M12x1	receiver	15Hz	25	brass, n-pltd	connection to amplifier	*	15m cable	5
OS136003	12x12	transmitter		60	aluminium	connection to amplifier		15m cable	6
OE136003	12x12	receiver	15Hz	60	aluminium	connection to amplifier	*	15m cable	6
OS136070	12x12	transmitter		66,8	aluminium	connection to amplifier		M8-connector	7
OE136070	12x12	receiver	15Hz	66,8	aluminium	connection to amplifier	*	M8-connector	7

^{*} sn depending on type of amplifier



transmitters and receivers



connection cable version transmitter

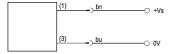


cable version receiver



wire colours: rd = red, bl = black, ye = yellow, shield = shielding

connection connector version transmitter



connector version receiver



wire colours: bn = brown (1), bu = blue (3), bl = black (4)





fig.8

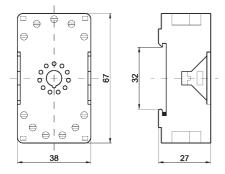


fig. 10

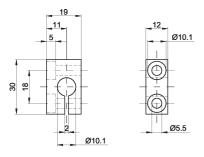


fig. 12

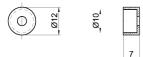
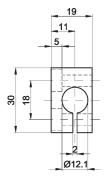


fig. 14



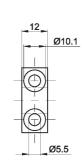


fig. 9

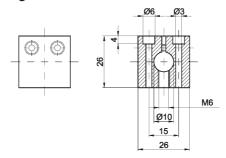


fig. 11

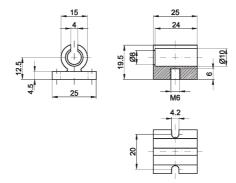


fig. 13



article-no.	description1	description2	fig.
AV000004	11pin plug-in base, plastic	for amplifier	8
AV000042	spring clip	fixing for plug-in base AV000004	w/o
AY000004	mounting clip, plastic	for design Ø 10mm	9
AY000020	mounting clip, aluminium	for design Ø 10mm	10
AY000042	clamp holder, plastic	for design Ø 10mm	11
AO000021	hole shade	for design Ø 10mm, hole diameter 1mm	12
AO000023	slit screen	for design Ø 10mm, slit width 1mm	12
AO000022	hole shade	for design M12x1, hole diameter 1mm	13
AO000048	hole shade	for design M12x1, glass hole diameter 1mm	13
AO000064	slit screen	for design M12x1, slit width 1mm	13
AO000024	slit screen	for design M12x1, glass slit width 1mm	13
AO000063	hole shade	for design M12x1, glass hole diameter 8mm	13
AY000032	mounting clip, aluminium	for design M12x1	14